Understanding Your Child's Report Card

November, 2010

Rebecca Tam

Retired Principal

Toronto District School Board

Education Experience

- Teacher 21 years
- Toronto District School Board
- East York Board of Education
- Nipissing Board of Education
- Lakehead Board of Education
- Scarborough Board of Education

- Principal 6 years
- Toronto District School Board
- Vice Principal 5 years
- Summer School Principal
- Team Leader

Understanding the Ontario Education System

- Public Schools
- Catholic Schools

Private Schools

- Elementary Schools
- Kindergarten -
- Junior & Senior (JK/SK)
- Dec. 31 4 years old JK

- Grade 1- 12
- By law 16 years old
- Elementary Schools
- K-5 Junior School
- K 8 Junior & Senior School
- Gr. 6 8 Middle School
- Gr. 7 9 Junior Highschool
- Gr. 9 -12 High School Secondary School, Colleigate

Ontario Education System

- Board Board of Education
- Trustees
- Director
- Superintendent
- Principal
- Teacher
- Support Staff
- Educational Assistants

Parents

Trustees - elected positions

Education Act

Assessment and Evaluation

Assessment

Evaluation

- Primary purpose of assessment and evaluation
- To improve student learning

Ontario Provincial Report Card

- Grade 1 12
- 3 times/ year
- November* no marks
- January *
- June

• *2 Parent / Teacher Interviews

- Grade 1 -6
- Letter grade
- A, B, C, D
- R Remedial
- I Insufficient information

- Grade 7 12
- %
- below 50%

November Report

- Progress report
- No marks
- Check marks only

- Page 1
- Social skills
- Studying habits

• Page 2

Academic subjects

Sample of November Progress Report

January/ June - Report Card

- Evaluation of your child's achievement and skills
- 4 levels
- A, B, C, D,
- R remedial
- Don't just look at the marks
- Look at the ESL, IEP, check mark
- Read the comments, Social and Personal Development section
- Emphasis should be on the whole person

The Provincial Report Card

- Marks what do they mean?
- Is an A really an A?
- Is the B really a B?
- Look for check marks in the:
- ESL box
- ESD box
- Not Applicable
- IEP

English

- Writing
- Reading
- Oral Communication
- Media Literacy

Writing

- Creative writing
- story writing
- expressing ideas, feelings, directions
- descriptions clear, logical & in sequence
- grammar, spelling, vocabulary



Reading



- Comprehension understanding
- Recall of facts
- make logical conclusion
- inference
- application & connection
- response

Oral Communication

- Enunciation
- Expression
- Explanation
- Presentation





Media Literacy

- News
- Current events
- Newspaper
- Radio
- Television
- Internet

Mathematics

• 5 strands

- Number Sense & Numeration
- Measurement
- Geometry & Spatial Sense
- Patterning & Algebra
- Data Management & Probability



Mathematics

Emphasis on:

- Problem Solving
- Accuracy is not everything
- Explanations of the answers are just as important



Explanation

• More than 1 ways to explain your mathematical answers

- symbol
- number
- words
- picture



Explanations - Example

• Number

• 2 + 2 = 4

symbol


** + ** = ****

• words

• 2 apple plus 2 apples equals four

• picture







Evaluation

- Ongoing process that include many things:
- daily observations
- participations
- skills learned and achieved
- presentations etc

- not solely based on:
- tests or any 1 assignment

• School is for the development of the:

whole person

- academic
- social
- emotional





C.A.P.A.S.



- C Completion of tasks
- A Attendance
- P Participation
- A Attitude
- S Social skills

3 Scenarios

- My child is
- A student
- B / C student
- R student





A student





• Congratulations!!!

- Bright and hardworking
- A / A+ student not much effort
- Gifted assessment Grade 3

B / C student

- Spend time with your child
- daily reading with your child
- encourage communication and discussion
- extra-curriculum activities
- sports build confidence






R - Remedial or under 50%

- Make appointment with:
- **Teacher** what you can do at home to support your child
- **Principal** what programs are available at school
- Plan come up a plan to help your child to be successful at school

IEP - Individual Educational Plan



- Remedial programs
- tutoring in the school
- in school extra support
- daily or weekly during school time
 - support for language or math

How to help your child?

- R remedial / below 50%
- Remedial classes or help at school
- accommodations extra time for assignments or tests
- ongoing communication with school is important
- help and support at home is important

Learning is a Partnership



 Partnership between home and school

• 5 hours at school

- rest of time at home
- your help is important


You can help your child

Physical Health





- routines
- 8 hours sleep
- nutrition follow
 Canada's Food Guide
- doesn't has to be Chinese food



Emotional Health



• Give you child:

- Love
- Support
- Your Time listens to them





Building Self-Esteem & Confidence



- Don't compare your child
- Each child is unique
- Use the positive approach
- Praise not punish

Summary

Report Card

- Consider:
- Marks are not everything
- Whole person Education







Important things to remember



- Communication Training
- Daily Reading
- Spending time with your child
- Praise
- Encouragement